
LTECH

# **EXIS** Touch Panel (Dimming)





Manual www.ltech-led.com

# Technical Specs

Input Voltage:

Output Signal:

Input Voltage:

Current Load:

Input Voltage:

Working Temp.:

F4-3A CV Receiver

Wireless Signal: 2.4GHz

Wireless Signal: 2.4GHz

F4-5A CV Receiver

EX1S Dimming Touch Panel

100~240Vac

-30°C~55°C

5~24Vdc

Max Output Power: 60W/144W/288W(5V/12V/24V)

5~24Vdc

RF 2.4GHz, DMX512

3A × 4CH Max. 12A

5A × 4CH Max. 20A

100W/240W/480W(5V/12V/24V)

















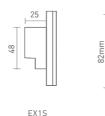
LTECH

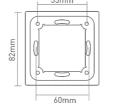




119mm

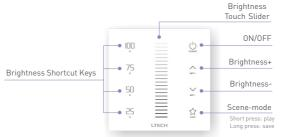
F4-3A





170mm

F4-5A/F4-CC




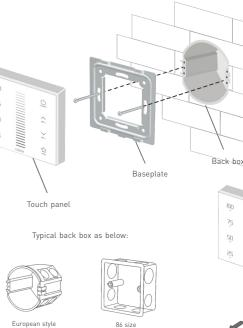
\* When the touch panel is off, Long press 🖰 to turn on/off the buzzer When the touch panel is on ,Long press  $\overset{\text{\tiny{(1)}}}{\bigcirc}$  to match code.

## Terminals:






















Package Size:

Weight(G.W.):

Working Temp.: -30°C~55°C

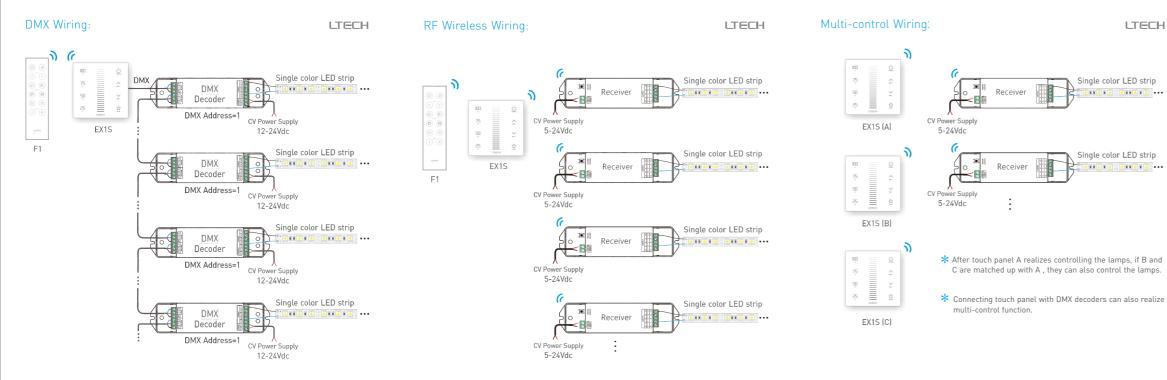
Working Temp.: -30°C~55°C

150g

Weight(G.W.): 60g

Package Size:

Weight(G.W.):



#### Match/Clear Code between Touch Panel & Receiver LTECH

Receiver

#### Match code:

Method 1: When the touch panel is on and the wiring between the receiver and the lamps are correct.



Power on the receiver, and

complete step 2 within 10s.

Long press () on the touch panel, the lamps flicker.

Touch the slider in 5s, the lamps stop flicking, match successfully.

4.

Method 2: When the touch panel is on and the wiring between the receiver and the lamps are correct.



Short press "ID learning button" on the receiver.



Touch the slider in 5s, the lamps stop flicking, match successfully.


# Clear code:

Method 1: Power on and off the receiver continuously for 5 times, If the buzzer long beep and lamps flicker twice, deactivate the matching successfully.

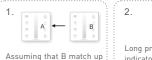


LTECH

Method 2: Long press "ID learning button" on receiver for 5 seconds, If the lamps flicker twice, deactivate the matching successfully.



#### Match code:



Match/Clear Code between Touch Panels:

Long press  $\bigcirc$  on B, the indicator lights of all keys

Clear code:


\* A. .

Touch the slider on A in 5s when the indicator lights of B turn off, match successfully

LTECH

with A.

Clear code:



Long press the two keys ≥5 ☆ on the touch panel B simultaneously (about 3 seconds) until the indicator light flicker several times, deactivate the matching successfully

### Match/Clear Code between Touch Panel & Remote:

#### Match code:



Long press  $\bigcirc$  on the touch panel, the indicator light of all keys flicker.

Long press () on the remote the indicator light stop flicking, match successfully.

www.ltech-led.com

Update Time: 2016.06.27

र् → । 🗓 । ← 🛕

Long press the two keys ≥5 ☆on

the touch panel simultaneously

(about 3 second), if the indicator

light flicker 3 times, deactivate.