LTECH

## **EX6** Touch Panel (CT)





## Technical Specs

EX6 Color Temperature Touch Panel (4 zones) L86×W86×H37(mm) 100~240Vac Input Voltage: L113×W112×H50(mm) RF 2.4GHz. DMX512 Weight(G.W.): Working Temp.: -30°C~55°C

#### F4-3A CV Receiver

Input Voltage: 5~24Vdc Working Temp.: -30°C~55°C Max Current Load: 3A × 4CH Max. 12A L125×W33×H20(mm) Max Output Power: 60W/144W/288W(5V/12V/24V) Package Size: L127×W35×H24(mm) Wireless Signal: 2.4GHz Weight(G.W.): 60g

#### F4-5A CV Receiver

Input Voltage: 5~24Vdc Working Temp.: -30°C~55°C Max Current Load: 5A × 4CH Max. 20A L175×W44×H30(mm) Max Output Power: 100W/240W/480W(5V/12V/24V) Package Size: L178×W48×H33(mm) Wireless Signal: 2.4GHz Weight(G.W.): 150g

Receiver

F4-CC CC Receiver Working Temp.: -30°C~55°C Input Voltage: Output Voltage: L175×W44×H30(mm) Output Current: CC 350/700/1050mA×4CH Package Size: L178×W48×H33(mm) Output Power: Weight(G.W.): 165q 1.05W~48.3W×4CH Max 193.2W

Wireless Signal: 2.4GHz

Note: Receiver is sold separately.

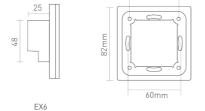




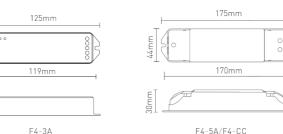








LTECH




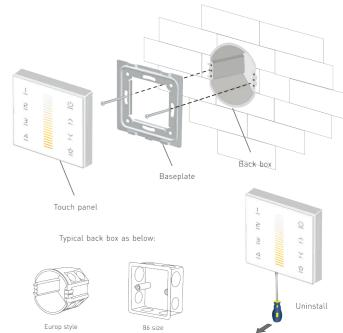
# CT Touch Slider 4 Zone Keys press: on/select Long press: off Long press: save

\* When the touch panel is off, Long press  $\bigcirc$  to turn on/off the buzzer When the touch panel is on ,Long press  $\circlearrowleft$  to match code.

### Terminals:

**Key Functions:** 





LTECH

Installation Instruction:

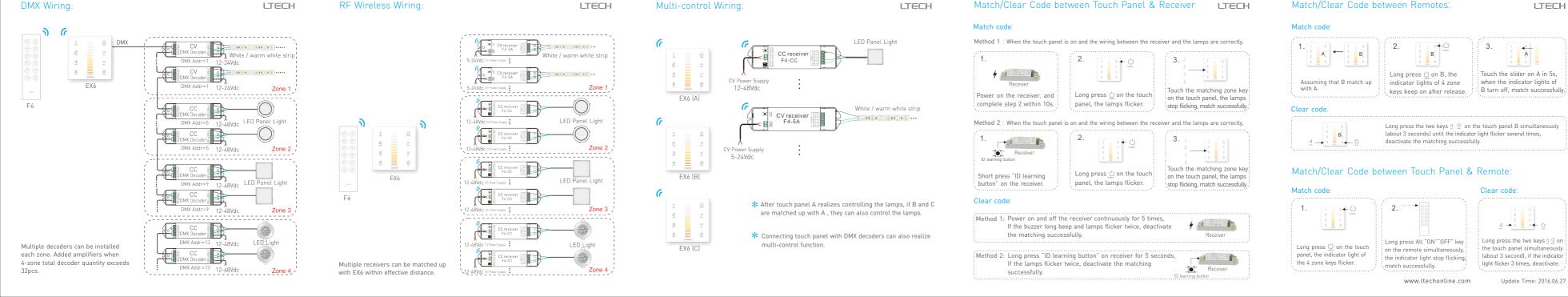
LTECH



Product Size:

LTECH

F4-5A/F4-CC



LTECH

LTECH

Match/Clear Code between Touch Panel & Receiver

Match/Clear Code between Remotes:

LTECH